



light in the OZ LED Lighting range. The MSL-3-650 best operates in the 120-300mm depth range for light boxes and commercial lighting. The MSL-3's special lens design with a beam angle of 15° x 45° allows for even illumination within the light box.

Created for super bright single and double sided light boxes 120-300mm deep.

## **Features**

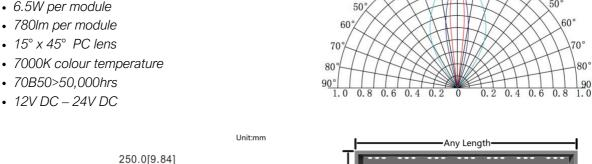
- 15° x 45° Optics Design Lens
- 3 LED's per module
- · High efficiency LED
- LG LED
- · Excellent colour uniformity

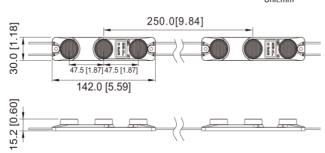
## Main Parameter


- 6.5W per module

- 12V DC 24V DC

- · Max. 10 Modules in series
- Double sided box 150mm to 300mm deep
- Single sided box 120mm to 200mm deep
- IP65
- . SDCM ≤5 each Bin















20° 30°





